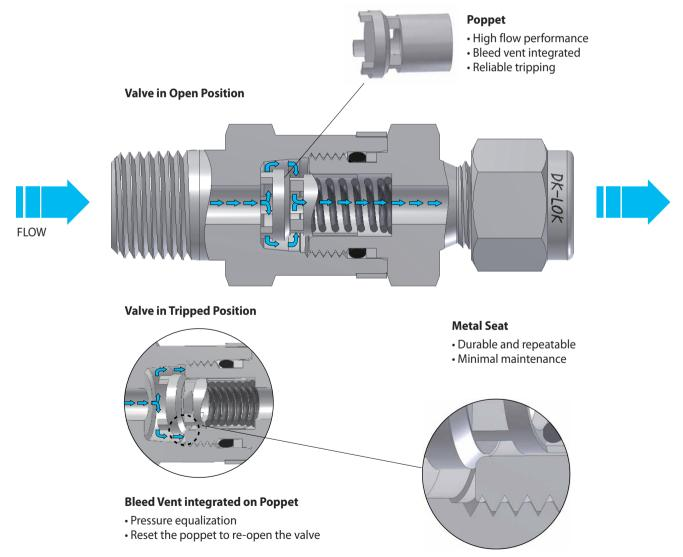
Pressures up to 6,000 psig (413 bar)



### **Features**

- Designed to stop uncontrolled release of system fluid on downstream line rupture.
- Pressure up to 6,000 psig (413 bar)
- Temperature rating up to 400 °F (204 °C)
- Stainless steel construction
- DK-Lok and PIPE END connections up to 1/2 in.















DK-Lok Tube Fitting Certification Listing











# **Operation**

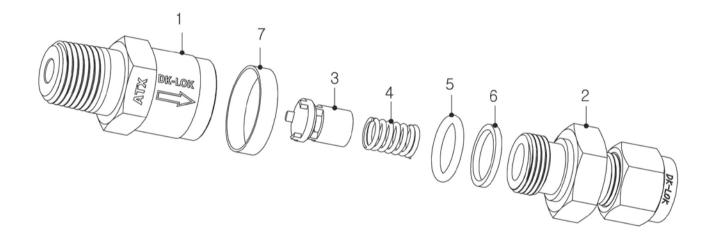
The spring loaded poppet keeps the valve open position in the normal operation. When an excess flow occurs downstream, the poppet immediately moves to the tripped position to stop rapid release of system fluid.

The valve returns to open position when pressure equalizes through the bleed vent constructed on poppet. The spring in the poppet resets the valve to open position. The least volume of flow goes through the bleed vent that is less than 1% of the valve flow rate while the valve in the tripped position.

Spring-loaded poppet design allows valve for use in vertical, horizontal or in any orientation.

# **Factory Test, Cleaning and Packaging**

- Every valve is factory tested for performance in the tripped and open position.
- Valves are cleaned and packaged as per the requirements of DK Tech's product cleaning standard of DC-01.
- Oil free special cleaning and packaging in compliance with ASTM G93 Level C is available on request.



# **Materials of Construction**

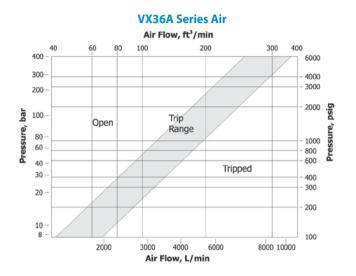
Component	Material	
* 1. Body		
* 2. Connector	SS316/ASTM A276 or ASTM A479	
* 3. Poppet		
* 4. Spring	SS302/ASTM A313	
* 5. O-ring	Standard FKM O-ring Optional NBR, EPDM, and FFKM	
6. Backup ring	Standard PTFE / ASTM D1710 Optional PEEK	
7. Indicator ring	Red-color anodized Aluminium	

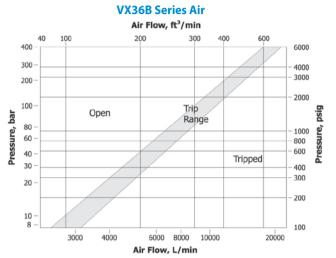
<sup>\*</sup> Wetted parts and lubricants listed in blue.



# VX36 Series Flow Rate @ 70 °F (20 °C)

The valve stops rapid release of system fluid if a line rupture or similar thing occurs on the downstream by poppet's tripping into the metal seat position when flow volume through the valve increases to a set value.





#### **VX36C Series Air**

Air Flow, ft3/min 200 1000 1200 400 6000 300-4000 200 2000 100 Open Pressure, bar Range 1000 60 800 600 40 30 400 300 20 Tripped 10 100 800010000 20000 3000 4000 6000 30000 Air Flow, L/min

VX36A, B,C Series Water

Series	Cv	<b>Trip Range</b> U.S. gal/min (L/min)			
VX36A	0.5	3.9 to 5.8 (14.7 to 21.9)			
VX36B	1.1	8.2 to 10.0 (31.0 to 37.8)			
VX36C		11.2 to 14.9 (42.3 to 56.3)			

### **Pressure-Temperature Ratings**

• Rating based on valve with standard FKM O-Ring.

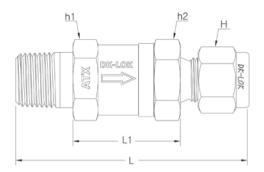
ASME Class / Material Group	2500 / 2.2			
Material	Stainless Steel 316			
Temp. °F(°C)	Working Pressure psig (bar)			
-10 (-23)~100 (37)	6,000 (413)			
200 (93)	5,160 (355)			
250 (121)	4,910 (338)			
300 (148)	4,660 (321)			
400 (204)	4,280 (294)			

# **Optional O-ring Materials**

• FKM O-Rings are standard. Add the designator to the ordering number for valve with optional O-ring material.

O-ring Materials	Designator	Temperature Rating °F(°C)				
FKM	Nil	-10 ~ 400 (-23 ~204 )				
NBR	BN	-4 ~ 221 (-20 ~ 105)				
EPDM	EP	-50 ~ 300 (-45 ~ 148)				
FFKM	KZ	-10 ~ 400 (-23 ~ 204)				

www.dklok.com 3



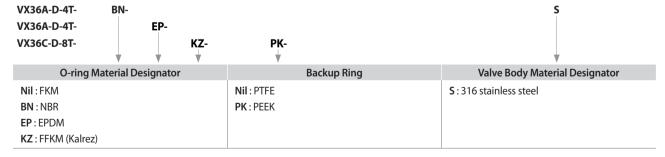
## **Ordering Information and Dimensions**

Basic Ordering End Connections Number Inlet Outlet		C.	Dimensions, mm (in.)						
		Inlet	Outlet	Cv	L	L1	Н	h1	h2
VX36A-	D-4T-	1/4 in.	DK-Lok		61.7 (2.43)	26.4 (1.04)	9/16 in.	11/16 in.	
	D-6M	6 mm	6 mm DK-Lok		61.7 (2.43)	26.4 (1.04)	14 mm	11/16 in.	
	M-2N-	1/8 in. Male NPT		0.5	45.5 (1.79)	26.4 (1.04)	-	11/16 in.	
	F-2N	1/8 in. Female NPT			47.5 (1.87)	-	-	11/16 in.	
	M-4N	1/4 in. Male NPT			55.1 (2.17)	26.4 (1.04)	-	11/16 in.	
	M-4R	1/4 in. Male PT			55.1 (2.17)	26.4 (1.04)	-	11/16 in.	
	F-4N	1/4 in. Fe	male NPT		54.1 (2.13)	-	-	11/16 in.	
	MD-4N4T-	1/4 in. Male NPT	1/4 in. DK-Lok		58.4 (2.3)	26.4 (1.04)	9/16 in.	11/16 in.	
	MF-4N	1/4 in. Male NPT	1/4 in. Female NPT		54.6 (2.15)	-	-	11/16 in.	
VX36B-	D-6T-	3/8 in.	DK-Lok		69.9 (2.75)	31.2 (1.23)	11/16 in.	1 in.	
	D-8M	8 mm	DK-Lok		68.6 (2.70)	31.2 (1.23)	16 mm	1 in.	
	M-6N-	3/8 in. Male NPT		1.1	59.9 (2.36)	31.2 (1.23)	-	1 in.	
	F-6N-	3/8 in. Fe	3/8 in. Female NPT		64.8 (2.55)	-	-	1 in.	
	MD-6N6T-	3/8 in. Male NPT	3/8 in. DK-Lok		64.9 (2.56)	31.2 (1.23	11/16 in.	1 in.	
	MF-6N6T-	3/8 in. Male NPT	3/8 in. Female NPT		62.4 (2.45)	-	-	1 in.	
	D-8T-	1/2 in. DK-Lok			75.2 (2.96)	31.2 (1.23)	7/8 in.	1 in.	
VX36C-	D-12M-	12 mm DK-Lok			75.2 (2.96)	31.2 (1.23)	22 mm	1 in.	
	M-8N-	1/2 in. N	1/2 in. Male NPT		69.3 (2.73)	31.2 (1.23)	-	1 in.	
	M-8R-	1/2 in. Male PT		1.1	69.6 (2.74)	31.2 (1.23)	-	1 in.	
	F-8N-	1/2 in. Female NPT			77.0 (3.03)	-	-	1-1/16 in.	
	F-8R-	1/2 in. Female PT			83.6 (3.29)	-	-	1-1/16 in.	
	MD-8N8T-	1/2 in. Male NPT	1/2 in. DK-Lok		72.6 (2.86)	31.2 (1.23)	7/8 in.	1 in.	
	MF-8N8T-	1/2 in. Male NPT	1/2 in. Female NPT		69.7 (2.53)	-	-	1 in. 1-1/16	

All dimensions shown are for reference only and subject to change. Dimensions with DK-Lok are in finger-tight position.

#### How to order

Select valve basic ordering number, applicable options, and body material.



# **Safe Valve Selection**

The selection of a valve for any application or system design must be considered to ensure safe performance. Valve function, valve rating, material compatibility, proper installation, operation and maintenance remain the sole responsibility of the system designer and the user. DK-Lok accepts no liability for any improper selection, installation, operation or maintenance.



**IDK-LOK** Corporation

Mailing Address

7, Golden root-ro 129 beon-gil, Juchon-myeon, Gimhae-si, Gyeongsangnam-do, South Korea 621-842 DK-Lok contact information Tel. (82) 55-338-0114

Fax. (82) 55-338-0114 Fax. (82) 55-901-0143 E-mail : sales@dklok.com For International customers Tel. (82) 55-338-0031/2 Fax. (82) 55-901-0142 E-mail: dklok@dklok.com